Accessories / Parts

Swivel Grease Seals

Swivel seals are designed to keep dirt and moisture out of the swivel raceway and lubricant in for easier swiveling and longer caster life.

They are recommended for equipment exposed to frequent washings or sterilization cycles in hospitals, food processing plants and bakeries. To order as factory installed swivel caster option, add "GS" to end of caster model number.





Adjustable Equipment Legs

With almost a century of providing to the food service industry, it only makes sense that Jarvis is able to utilize its global resources in advanced manufacturing technologies to develop additional solutions for our customers. Welded mounting plates available in two sizes

- Integral hex foot
- Available in multiple finishes
- Adjustments up to 1" in length
- Engineered solutions for custom applications
- Available in 4", 6" and 8" heights



Construction:

- 16 gauge steel tubing
- O.D. Tubing: 1-5/8" Hex Foot: 1-1/8"
- Load Capacity: 2000 lb static load

	ength nches)	Leg Model Number	Overall Extended Height (Inches)	Top Plate Dimensions (Inches)	Bolt Hole Spacing (Inches)	Mounting Bolt Size (Inches)
C	4	LEG4-22	5	2-3/8 x 3-5/8	1-3/4 x 3	5/16
С	4	LEG4-72	5	3-1/2 x 3-1/2	2-5/8 x 2-5/8	9/32
С	6	LEG6-22	7	2-3/8 x 3-5/8	1-3/4 x 3	5/16
	6	LEG6-72	7	3-1/2 x 3-1/2	2-5/8 x 2-5/8	9/32

Floor Locks

Floor locks are designed to lock mobile equipment in a desired location. Often used on platform trucks, laundry carts and postal equipment, this unique locking system locks equipment in place with a simple press of the foot. Another press of the foot releases the lock for complete mobility.

Floor locks are recommended for use on level surfaces only. Non-slip rubber brake pad on bottom of floor lock holds securely on a variety of floor surfaces.

Wheel Diameter (Inches)	Caster Series	Overall Extended Height	Retracted Height	Model Number	
4"	61, 81	5-3/4"	4-3/4"	FL4	
5"	61, 81	6-5/8"	5-5/8"	FL5	
6"	61, 81	7-5/8"	6-5/8"	FL6	
8"	61, 81	9-5/8"	8-5/8"	FL8	



Jarvis floor locks feature a 4" x 4-1/2" top plate with slotted mounting holes for 2-5/8" x 3-5/8" or 3" x 3". Mounting bolt size: 3/8".

Axles

All Jarvis Axles are Grade 2.

Series	Description	Specifications	Part Number
13 - 28	PLAIN AXLE	5/16" DIAMETER X 1-7/16" LONG	902-02
SERIES	BRAKE AXLE	5/16" DIAMETER X 1-11/16" LONG	957-02
20 40	PLAIN AXLE	3/8" DIAMETER X 2-1/8" LONG	927-02
30 - 40 SERIES /	ZERK AXLE	3/8" DIAMETER X 2-1/8" LONG	928-12
SWIVELS	PLAIN BRAKE AXLE	3/8" DIAMETER X 2-1/4" LONG	964-02
SWIVELS	ZERK BRAKE AXLE	3/8" DIAMETER X 2-1/4" LONG	965-12
31 SERIES	PLAIN AXLE	3/8" DIAMETER X 2-1/4" LONG	932-22
/ RIGIDS	ZERK AXLE	3/8" DIAMETER X 2-1/4" LONG	932-12
130	PLAIN AXLE	3/8" DIAMETER X 2-5/8" LONG	966-02
SERIES	ZERK AXLE	3/8" DIAMETER X 2-5/8" LONG	966-12
(3",4", 5"	PLAIN BRAKE AXLE	3/8" DIAMETER X 2-7/8" LONG	961-02
WHEEL DIA.)	ZERK BRAKE AXLE	3/8" DIAMETER X 2-7/8" LONG	961-12
130	PLAIN AXLE	1/2" DIAMETER X 2-3/4" LONG	942-22
SERIES	ZERK AXLE	1/2" DIAMETER X 2-3/4" LONG	942-12
(6" & 8"	PLAIN BRAKE AXLE	1/2" DIAMETER X 3" LONG	982-42
WHEEL DIA.)	ZERK BRAKE AXLE	1/2" DIAMETER X 3" LONG	982-52
	PLAIN AXLE	1/2" DIAMETER X 2-3/4" LONG	942-22
61-62	ZERK AXLE	1/2" DIAMETER X 2-3/4" LONG	942-12
SERIES	PLAIN BRAKE AXLE	1/2" DIAMETER X 3" LONG	982-42
	ZERK BRAKE AXLE	1/2" DIAMETER X 3" LONG	982-52
81-82 SERIES	PLAIN AXLE	1/2" DIAMETER X 3-3/8" LONG	941-22
81SB SERIES	ZERK AXLE	1/2" DIAMETER X 3-3/8" LONG	941-12
W81,W82,	PLAIN AXLE	1/2" DIAMETER X 4" LONG	980-22
W87,W88, PNEUMATIC	ZERK AXLE	1/2" DIAMETER X 4" LONG	980-22
CASTERS			
S30 - 40	ZERK AXLE	3/8" DIAMETER X 2.170 LONG	928-37
SERIES	Brake Zerk axle	3/8" DIAMETER X 2.22 LONG	940-17
S81 - 82 SERIES	ZERK AXLE	1/2" DIAMETER X 3-3/8" LONG	941-17

Spanner Bushings

Series	Specifications	Part Number
13 - 28 SERIES	3/8" OD X 5/16" ID X 1.300" LONG	4405-01
S30 - S40 SERIES	1/2" OD X 3/8" ID X 1.600" LONG	4425-17
(STAINLESS STEEL)	1/2" OD X 3/8" ID X 1.687" LONG	4428-17
	1/2" OD X 3/8" ID X 1.600" LONG	4425-17
	1/2" OD X 3/8" ID X 1.575" LONG	4426-12
W13-W28 SERIES	1/2" OD X 3/8" ID X 1.600" LONG	4434-01
30-40 SERIES	1/2" OD X 3/8" ID X 1.610" LONG	4425-02
	1/2" OD X 3/8" ID X 1.687" LONG	4428-01
	9/16" OD X 3/8" ID X 2" LONG	4478-01
	5/8" OD X 3/8" ID X 1.687" LONG	4479-01
	1/2" OD X 3/8" ID X 2" LONG	4433-11
130-136 SERIES	5/8" OD X 3/8 ID X 2.031" LONG	4487-01
	3/4" OD X 3/8" ID X 2" LONG	4465-01
	9/16" OD X 3/8" ID X 2" LONG (3" WHEEL DIAMETER ONLY)	4478-01
61- 62 SERIES	3/4" OD X 3/8" ID X 2" LONG	4465-01
	3/4" OD X 1/2" ID X 2.031" LONG	4441-01
	3/4" OD X 1/2" ID X 2.120" LONG	4423-01
S81 - 82 SERIES	3/4" OD X 1/2" ID X 2.260" LONG	4494-17
(STAINLESS STEEL)	3/4" OD X 1/2" ID X 2.437" LONG	4498-17
(STAINLESS STEEL)	5/8" OD X 1/2" ID X 2.437" LONG	4448-17
	5/8" OD X 1/2" ID X 2.280" LONG	4467-01
81 - 82 SERIES	5/8" OD X 1/2" ID X 2.437" LONG	4431-01
01 - 02 OLNILO	3/4" OD X 1/2" ID X 2.260" LONG	4460-01
	3/4" OD X 1/2" ID X 2.437" LONG	4458-01

Thread Guards

Thread guards are designed to protect wheel bearings from thread and other floor debris that can bind wheels thereby creating flat spots. They provide longer caster life and less maintenance of wheels. They are available as on option on many Jarvis models. See thread guard chart below for specific thread guard — wheel availability.



Plastic thread guard 1140-20 (shown in photo)

		Wheel Circu	Thursd Cusud David	Thursd Cusual
Wheel	Wheel	Wheel Size:	Thread Guard Part Number & Inside	Finish/
Model	Description	Diameter x Tread Width	Diameter	Material
2-1/2-105		2-1/2" x 1-1/4"	1132-02 (3/8" ID)	Zinc
3-105		3" x 1-1/4"	1132-02 (3/8" ID)	Zinc
4-105		4" x 1-1/4"	1132-02 (3/8" ID)	Zinc
5-452	Cushion	5" x 1-1/8"	1164-06 (3/8" ID)	Nickel
5-452	Tread / Solid	5" x 1-1/8"	1164-BR (3/8" ID)	Brass
5-452	Rubber	5" x 1-1/6"	1148-12 (3/8"ID)	Zinc
6-105		6" x 9/32"	1162-02 (3/8" ID)	Zinc
6-105		6" x 9/32"	1160-02 (3/8" ID)	Zinc
3-103		3" x 15/16"	1121-16 (5/16" ID)	Nickel
4-103		4" x 15/16"	1121-16 (5/16" ID)	
4-452	Cushion	4" x 1-1/8"	1163-06 (3/8" ID)	Nickel
5-103	Tread / Solid	5" x 15/16"	1121-16 (5/16" ID)	Nickel
5-109	Rubber	5" x 1-5/8"	1148-02 (7/16" ID)	Zinc
5-105	Tiubbei	5" x 1-1/4"	1135-35 (3/8" ID)	Copper Nickel
5-105		5" x 1-1/4"	1135-06 (3/8" ID)	Nickel
5-105		5" x 1-1/4"	1135-02 (3/8" ID)	Zinc
5-110	Hard Tread / Solid Rubber	5" x 1-5/8"	1148-02 (7/16" ID)	Zinc
3-1/2-513		3-1/2"x 1-1/4"	1170-02 (3/8" ID)	Zinc
4-513		4" x 1-1/4"	1170-02 (3/8" ID)	Zinc
5-513	Polyolefin	5" x 1-1/4"	1170-02 (3/8" ID)	Zinc
5-532		5" x 2"	1135-12 (1/2" ID)	Zinc
3-1/2-13G		3-1/2" x 1-1/4"	1143-02 (3/8" ID)	Zinc
4-213G *		4" x 1-1/4"		Zinc
4-213G 4-314G		4" x 1-1/4"	1148-12 (3/8"ID)	
4-3146		4 X I-1/4	1148-12 (3/8"ID)	Zinc
5-213G *	PolyLoc / Grey /	5" x 1-1/4"	1139-20 (3/8" ID)	Spacer Combo /Plas- tic Grey
5-213G *	Round Tread	5" x 1-1/4"	1141-50 (5/16" ID)	Spacer Combo /Plas- tic Red
5-213G *		5" x 1-1/4"	1140-PC (3/8" ID)	Black Powder Coat
5-215G		5" x 1-1/2"	1135-06 (3/8" ID)	Nickel
5-215G		5" x 1-1/2"	1135-02 (3/8" ID)	Zinc
6-215G		6" x 1-1/2"	1153-17 (1/2" ID)	Stainless Steel
6-220G	PolyLoc / Grey /	6" x 2"	1153-17 (1/2" ID)	Stainless Steel
6-215G	Flat Tread	6" x 1-1/2"	1153-02 (1/2" ID)	Zinc
6-220G		6" x 2"	1153-02 (1/2" ID)	Zinc
6-220G		6" x 2"	1153-02 (1/2 lb)	Plastic
6-320G		6" x 2"	1153-00 (1/2 lb)	Plastic
4-213P *		4" x 1-1/4"	1148-12 (3/8"ID)	Zinc
5-213P *	PolyLoc / Blue / Round Tread	5" x 1-1/4"	1139-20 (3/8" ID)	Spacer Combo /Plas- tic Grey
5-213P *		5" x 1-1/4"	1141-50 (5/16" ID)	Spacer Combo /Plas- tic Red
5-213P *		5" x 1-1/4"	1140-PC (3/8" ID)	Black Powder Coat

Wheel Model	Wheel Description	Wheel Size: Diameter x Tread Width	Thread Guard Part Number & Inside Diameter	Thread Guard Finish/ Material
5-215P		5" x 1-1/2"	1135-06 (3/8" ID)	Nickel
5-215P		5" x 1-1/2"	1135-00 (3/8" ID)	Zinc
			, ,	Stainless
6-215P	PolyLoc /	6" x 1-1/2"	1153-17 (1/2" ID)	Steel
6-220P	Blue / Flat Tread	6" x 2"	1153-17 (1/2" ID)	Stainless Steel
6-215P		6" x 1-1/2"	1153-02 (1/2" ID)	Zinc
6-220P		6" x 2"	1153-02 (1/2" ID)	Zinc
6-220P		6" x 2"	1153-00 (1/2" ID)	Black Plastic
5-213GD *		5" x 1-1/4"	1140-20 (3/8" ID)	Plastic / Grey
5-213GD *		5" x 1-1/4"	1140-02 (3/8" ID)	Zinc
5-213GD *	Advantage /	5" x 1-1/4"	1140-06 (3/8" ID)	Nickel
5-314GD	Round Tread	5" x 1-1/4"	1140-20 (3/8" ID)	Plastic / Grey
6-213GD *	Hourid Head	6" x 1-1/4"	1160-02 (3/8" ID)	Zinc
6-314GD		6" x 1-1/4"	1160-02 (3/8" ID)	Zinc
6-220GD		6" x 2"	1153-00 (1/2" ID)	Black Plastic
5-213GF		5" x 1-1/4"	1140-20 (3/8" ID)	Plastic / Grey
5-213GF		5" x 1-1/4"	1140-06 (3/8" ID)	Nickel
5-314GF	Advantage /	5" x 1-1/4"	1140-20 (3/8" ID)	Plastic / Grey
5-314GF	Flat Tread	5" x 1-1/4"	1140-02 (3/8" ID)	Zinc
6-220GF		6" x 2"	1153-00 (1/2" ID)	Black Plastic
6-320GF		6" x 2"	1153-00 (1/2" ID)	Black Plastic
4-121		4" x 1-1/2"	1148-12 (3/8"ID)	Zinc
4-221		4" x 1-1/2"	1148-12 (3/8"ID)	Zinc
5-122		5" x 2"	1135-12 (1/2" ID)	Zinc
6-222	Phenolic	6" x 2"	1153-17 (1/2" ID)	Stainless Steel
6-222		6" x 2"	1153-02 (1/2" ID)	Zinc
6-222		6" x 2"	1153-BL (1/2" ID)	Black Powder Coat
4-755	Colid Floo	4" x 1-3/8"	1148-32 (3/8" ID)	Yellow Chro- mate
4-760	Solid Elas- tomer	4" x 2"	1148-22 (1/2" ID)	Zinc
5-770		5" x 2"	1153-E7 (1/2" ID)	Electro Polished
4-120	Cast Iron	4" x 1-1/4"	1135-02 (3/8" ID)	Zinc
5-113		5" x 1-1/4"	1141-19 (3/8" ID)	Black Polane
5-113	Welded Disc	5" x 1-1/4"	1141-15 (3/8" ID)	Grey Polane
5-113	/ Rubber	5" x 1-1/4"	1141-06 (3/8" ID)	Nickel
6-113	Tread	6" x 1-1/4"	1157-19 (3/8" ID)	Black Polane
6-113		6" x 1-1/4"	1157-15 (3/8" ID)	Grey Polane

^{*} All 213 model wheels come standard with plastic thread guards covering the hub area. The thread guard shown in the chart above mount over this small thread guard.

(Continues next column)

4714-01 (Black)





End Bumper B-1

Grey or black end bumper generally used on the ends of tubular handles on carts and platform trucks. Designed to help protect equipment as well as walls and door facings. Bumper Dimensions: 3-1/4" diameter with steel insert for 5/16" mounting bolt.

Tubing Bumper B-3-1/2

Designed to fit over 1" OD round or square tubing on carts and a variety of rolling equipment. Please specify round or square tubing when ordering. Specify **B-3-1/2 R** for round ID and **B-3-1/2 S** for square ID.

Rolling Bumper B-5

5" diameter rolling bumper; tapered grey rubber bonded to zinc plated insert with removable center bushings to fit stem diameters from 3/8" to 1-1/8". Specify bumper **B-5**.



Corner Bumper B-8

Grey or black corner bumper for mounting on the corners of equipment, carts or any flat surfaces. Absorbs shock to protect equipment and walls, doors and furniture. Bumper Dimensions: 7/8" thick x 1" high x 2-5/8" long from inside corner on each side.



Corner Bumper B-10

A heavy duty bumper with reinforced, rounded corner to protect equipment from shocks and bumps. Steel inserts inside bumper assures permanent mounting to equipment. Ends are tapered and rounded for added design appeal. Bumper Dimensions:

1" thick x 1-1/16" high x 3-1/16" long from inside corner on each side. Mounting holes are 13/64" diameter.



Corner Bumper B-12

A common bumper used to protect a wide variety of mobile equipment and the surrounding environment from bumps and scrapes. This bumper is equipped with steel inserts and can be mounted on any flat surface. The ends of the bumper legs may be cut at notched area to make square ends. Bumper features steel inserts. Bumper Dimensions: 7/8" thick x 1" high x 3-1/8" long from inside corner on each side. Grey bumper with no steel insert, order model number 4724-30.

Tubing Adapters

Plastic adapters accepts 7/16" diameter spring ring stem. Metal adapter accepts 7/16" diameter straight stem.



Tubing OD (Inches)	Plastic Round	Plastic Square	Metal	
3/4-16 ga.	1085	1086	-	
7/8-16 ga.	1087	1088	-	
1-16 ga.	1089	1090	1070	
1-18 ga.	1084	1091	1071	
1-1/2-18 ga.	-	1082	-	

Rubber Expanding Adapters

for Series 27, W27, 40, S40 and 60MG casters



	ID of			Adapter	Kit Parts	
Adapter Number	Round or Square Tube (Inches)	Tube Size Range (Inches)	Rubber Bushing	Top Knurled Nut	Plastic Bushing	Base Washer
9	3/4	0.720-0.851	1644-00	1421-02	1429-02	1709-02
11*	7/8	0.852-0.927	1645-00	1435-02	1432-02	1709-02
13	1	0.928-1.029	1646-00	1435-02	1432-02	1709-02
15	1-1/8	1.030-1.140	1647-00	1436-02	1431-02	1709-02
17B	1-3/16	1.178-1.303	1651-00	1441-02	1430-02	1709-02
19C*	1-3/8	1.360-1.425	1648-00	1438-02	1433-02	1709-02
19A	1-1/2	1.426-1.589	1649-00	1437-02	1434-02	1709-02
21	1-7/8	1.790-1.850	1650-00	1422-02	1440-02	1473-02

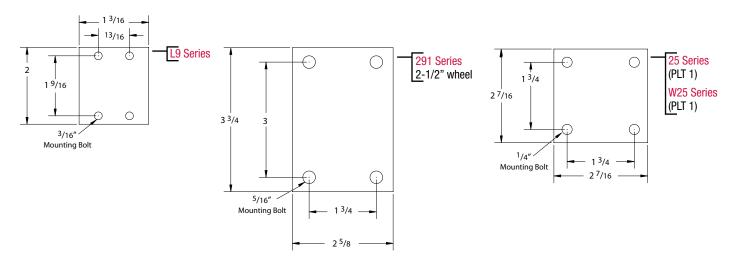
*Stainless Steel knurled nut and base washer.

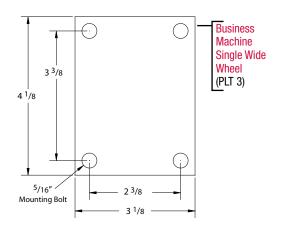
Stem Dimensions

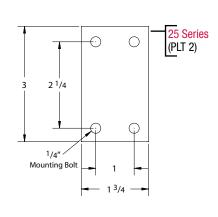
Drawing	Caster Series	Stem Size	Drawing	Caster Series	Stem Size	Drawing	Caster Series	Stem Size
Thre	eaded S	tems	Spr	ing Rin	g Stems	Pipe ⁻	Thread	Stem
	L4 (Stem 1)	5/16" dia. – 18 x 3/4" long	月	L3 Bus. Mach. Dual / Single Wheel	7/16" dia. x 1-3/8" long		17 (Stem 2) 38 (Stem 2)	3/4" Pipe Thread (1" actual stem dia.)
	L4 (Stem 2)	3/8" dia. – 16 x 1" long	Щ	14 (Stem 1) W14 (Stem 1)			38 (Stem 3)	1" Pipe Thread (1-1/4" actual stem dia.)
	L4 (Stem 3) 13 (Stem 1) W13 (Stem 1)	3/8" dia. – 16 x 1-1/2" long		Business Machine Single Wide Wheel	7/8" dia. x 2-3/16"		38 (Stem 4)	1-1/4" dia. (1-1/2" actual stem dia.)
	Bus. Mach. Single Wheel 13 (Stem 4) W13 (Stem 4)	1/2" – 13 x 1-1/2" long		14 (Stem 2) W14 (Stem 2)	7/16" dia. x 1-15/16" long	Poun	d Sten	
	13 (Stem 2) W13 (Stem 2)	7/16 dia. – 14 x 1-1/2" long		34 (Stem 1) 134 (Stem 1)	3/4" dia. x 2-3/16" long		L2	For metal sockets 7/16" dia. x 1-29/32" long
	13 (Stem 5) W13 (Stem 5)	1/2" dia. – 13 x 2-3/4" long		34 (Stem 2) 134 (Stem 2)	13/16" dia. x 2-3/16" long		54MG (Stem 1)	.845" dia. round x 2-3/16"
	36 (Stem 1) 56MG (Stem 1) 56HN (Stem 1) 136 (Stem 1) 13 (Stem 3)	1/2" dia. –13 x 3/4" long		34 (Stem 3) 54MG (Stem 1) 54HN (Stem 1) 134 (Stem 3	.845" dia. x 2-3/16" long		54MG (Stem 2)	.865" dia. round x 2-3/16"
	W13 (Stem 3) 36 (Stem 2) 56 (Stem 1) 56MG (Stem 2) 56HN (Stem 3) 136 (Stem 2)	1/2" dia. –13 x 1" long		34 (Stem 4) 54MG (Stem 2) 54HN (Stem 2) 134 (Stem 4) S34 (Stem 4)	.865" dia. x 2-3/16" long		54 (Stem 3)	1" dia. round x 2-3/16"
	36 (Stem 3) 56 (Stem 3) 56MG (Stem 3) 56HN (Stem 3) 136 (Stem 3) S36 (Stem 3)	1/2" dia. – 13 x 1-1/2" long		34 (Stem 5) 134 (Stem 5)	1" dia. x 2-3/16" long			
	36 (Stem 4) 56MG (Stem 4) 136 (Stem 4)	1/2" dia. – 20 x 3/4" long						
	36 (Stem 5) 56MG (Stem 5) 56HN (Stem 5) 136 (Stem 5)	1/2" dia. – 20 x 2-1/4" long		34 134 (Stem 6) 54 MG (Stem 3) 54 HN (Stem 3)	.860" Square x 2-3/16" long			
	36 (Stem 6) 56MG (Stem 6)		Oct	agon S	tem			
	56HN (Stem 6) 136 (Stem 6)	5/8" dia. – 11 x 1-1/4" long	Θ	19 W19				
	36 (Stem 7) 56MG (Stem 7) 56HN (Stem 7) 136 (Stem 7)	5/8" dia. – 18 x 1-3/4" long	0	32	3/4" dia. by 2" long			
	36 (Stem 8) 56MG (Stem 8) 56HN (Stem 8) 136 (Stem 8)	3/4" dia. – 10 x 1" long	Lade	der Ste	5/16" dia. – 18 x 4-3/4"			
	56 (Stem 3)	3/4" dia. – 10 x 1-3/4" long		L5	long with 5/8" thread length at top of stem; bottom stem flange is 9/16" dia. x 1-13/16" long			

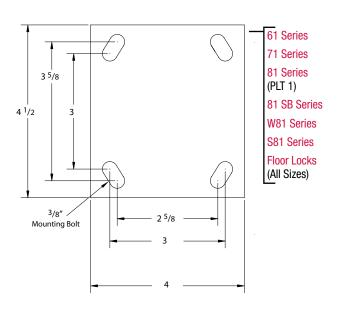


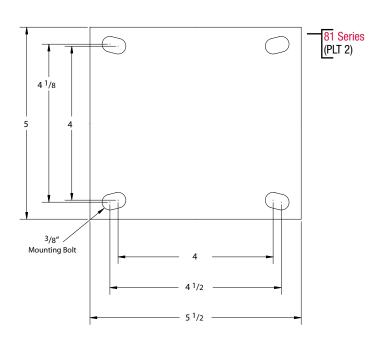
Drawings are 40% scale reduction.







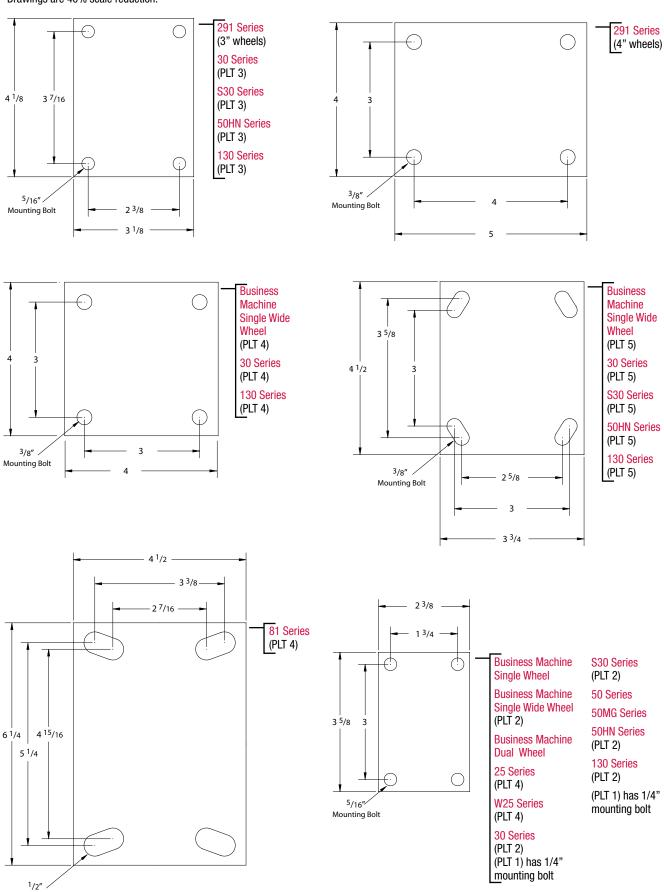




Top Plate Dimensions

Drawings are 40% scale reduction.

Mounting Bolt





Drawings are 40% scale reduction.

